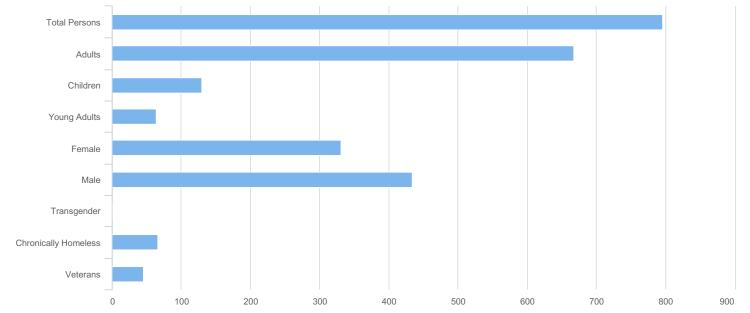
HUD Point in Time Report - Combined

Simtech Solutions, inc.

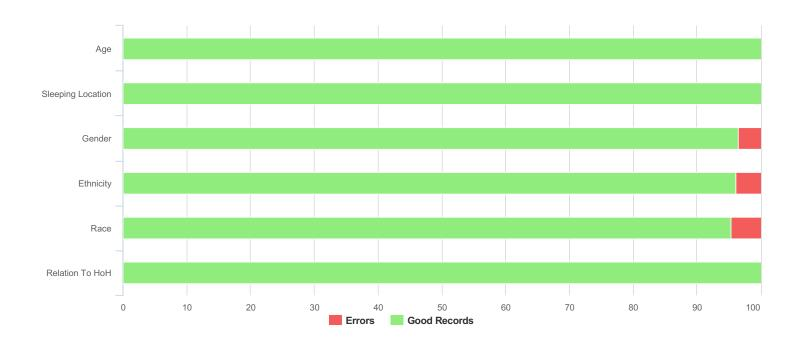
Count:	Texas Balance of State Summer 2019 PIT Count	Geography:	All Geographies
Created by:	Henderson,Kyra	Created on:	09/23/2019 5:23 PM



796
667
129
0
64
331
434
1
66
45



Data Quality Checks		
Persons Missing Age Information	0	
Persons Missing Sleeping Location	0	
Persons Missing Gender	28	
Persons Missing Ethnicity	31	
Persons Missing Race	37	
Persons Missing Relation to HoH	0	



All Households

Households with at Least one Adult and One Child

Household	and	Person	Breal	kdown
HUUUUUIU	ana		DIVU	NG O VVIII

Total Number of Households	56
Total Number of Persons	181
Number of Children (Under 18)	123
Number of Young Adults (18-24)	11
Number of Adults (25+)	47

Gender

Female	119
Male	57
Transgender	0
Gender Non-conforming	0

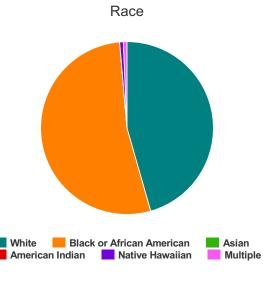
Ethnicity

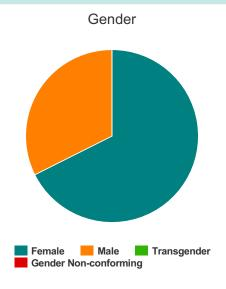
Non-Hispanic/Non-Latino	124
Hispanic/Latino	40

Race

White	67
Black or African-American	78
Asian	0
American Indian or Alaska Native	0
Native Hawaiian or Other Pacific Islander	1
Multiple	25

Total Number of Households	0
Total Number of Persons	0





Households without Children

Household and Person Breakdown

Total Number of Persons	609
Number of Young Adults (18-24)	53
Number of Adults (25+)	556

Gender

Female	208
Male	375
Transgender	1
Gender Non-conforming	0

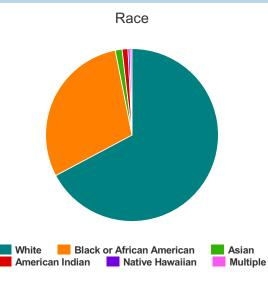
Ethnicity

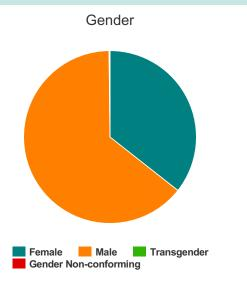
Non-Hispanic/Non-Latino	380
Hispanic/Latino	185

Race

1.000	
White	367
Black or African-American	162
Asian	7
American Indian or Alaska Native	6
Native Hawaiian or Other Pacific Islander	2
Multiple	10

Total Number of Persons	66





Households with Only Children

Household and Person Breakdown

Total Number of Households	5
Total Number of Children	6

Gender

Female	4
Male	2
Transgender	0
Gender Non-conforming	0

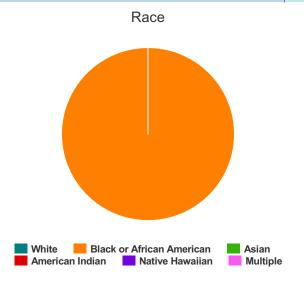
Ethnicity

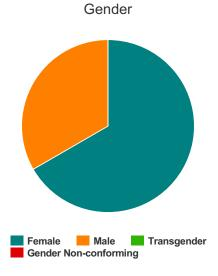
Non-Hispanic/Non-Latino	5
Hispanic/Latino	1

Race

White	0
Black or African-American	5
Asian	0
American Indian or Alaska Native	0
Native Hawaiian or Other Pacific Islander	0
Multiple	1

Total Number of Persons	0
Total Hambol of Follows	U

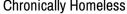




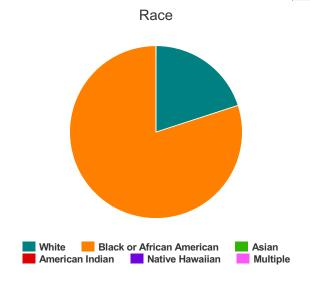
Veteran Households

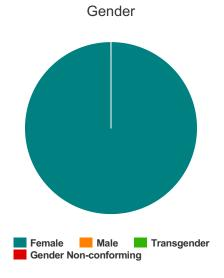
Veteran Households with at Least One Adult and One Child

Household and Person Breakdown		
Total Number of Households	5	
Total Number of Persons	18	
Total Number of Veterans	5	
Gender		
Female	5	
Male	0	
Transgender	0	
Gender Non-conforming	0	
Ethnicity		
Non-Hispanic/Non-Latino	5	
Hispanic/Latino	0	
Race		
White	1	
Black or African-American	4	
Asian	0	
American Indian or Alaska Native	0	
Native Hawaiian or Other Pacific Islander	0	
Multiple	0	
Chronically Homeless		



Total Number of Households	0
Total Number of Persons	0





Veteran Households without Children

Househol	d and F	Person	Rreal	kdown
LIOUSEHOR	u anu r	CIOUI	וסוכמו	~()()

Total Number of Households	40
Total Number of Persons	41
Total Number of Veterans	40

Gender

Female	4
Male	35
Transgender	0
Gender Non-conforming	0

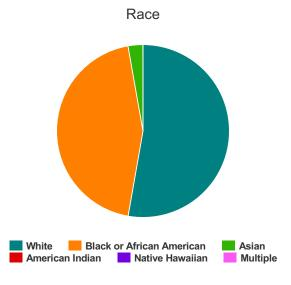
Ethnicity

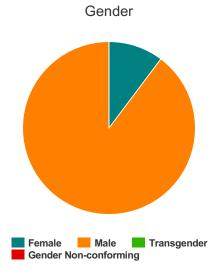
Non-Hispanic/Non-Latino	33
Hispanic/Latino	6

Race

White	19
Black or African-American	16
Asian	1
American Indian or Alaska Native	0
Native Hawaiian or Other Pacific Islander	0
Multiple	1

Total Number of Households	9
Total Number of Persons	9





Youth Households

Unaccompanied Youth Households

Нηι	isehold	and	Person	Breakdown
1100	JOCHUIU	anu	1 613011	DIGANUUWII

Total Number of Unaccompanied Youth Households	56
Total Number of Unaccompanied Youth	58
Total Number of Unaccompanied Youth (under age 18)	6
Total Number of Unaccompanied Youth (18 to 24)	52

Gender

Female	22
Male	33
Transgender	0
Gender Non-conforming	0

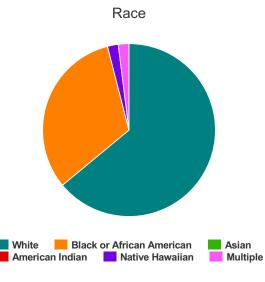
Ethnicity

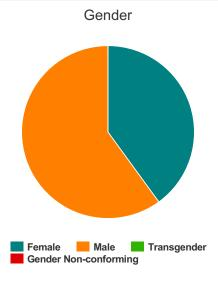
Non-Hispanic/Non-Latino	30
Hispanic/Latino	23

Race

White	32
Black or African-American	16
Asian	0
American Indian or Alaska Native	0
Native Hawaiian or Other Pacific Islander	1
Multiple	2

omenius, remaies		
	Total Number of Persons	1





Parenting Youth

Household and Person Breakdown

Total Number of Parenting Youth Households	9
Total Number of Persons in Parenting Youth Households	20
Total Parenting Youth	9
Total Children in Parenting Youth Households	11
Number of Parenting Youth Under 18	0
Children in Households with Parenting Youth Under 18	0
Number of Parenting Youth 18 to 24	9
Children in Households with Parenting Youth 18 to 24	11
Children in Households with Parenting Youth 18 to 24	11

Gender

Female	9
Male	0
Transgender	0
Gender Non-conforming	0

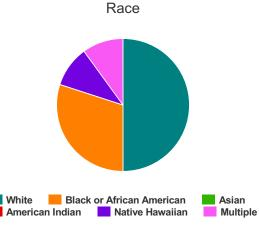
Ethnicity

Non-Hispanic/Non-Latino	6
Hispanic/Latino	3

Race

White	5
Black or African-American	3
Asian	0
American Indian or Alaska Native	0
Native Hawaiian or Other Pacific Islander	1
Multiple	0

Total Number of Households	0
Total Number of Persons	0





Additional Homeless Populations (Adults Only)	
Serious Mental Illness	94
Substance Use Disorder	41
HIV/AIDS	1
Survivors of Domestic Violence (optional)	106

