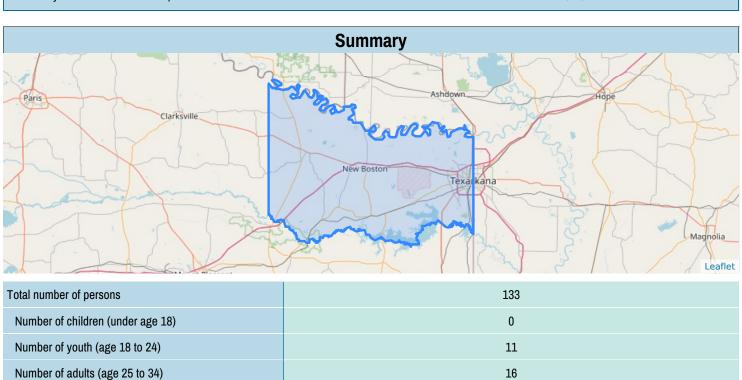
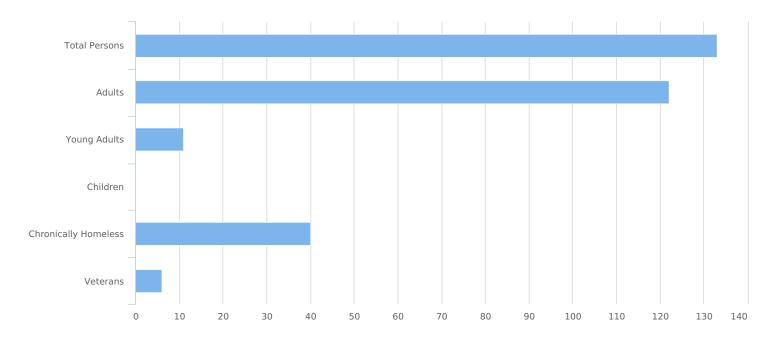
# **HUD Point in Time Report - Combined**

# Simtech Solutions, inc.

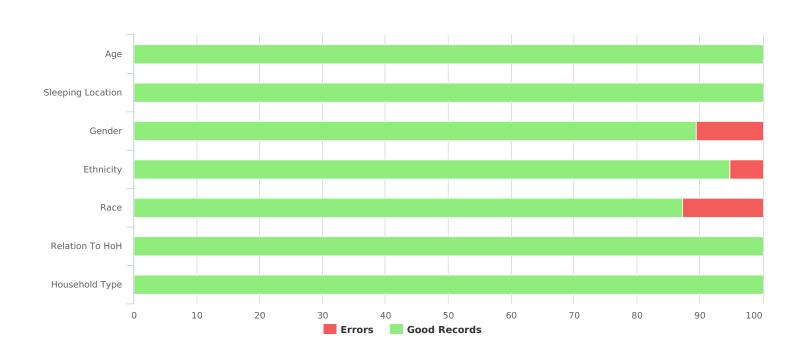
Count:	Texas Balance of State 2023 PIT Count	Geography:	Bowie County
Created by:	Paredes,Ava	Created on:	04/05/2023 10:52 AM



Total number of persons	133
Number of children (under age 18)	0
Number of youth (age 18 to 24)	11
Number of adults (age 25 to 34)	16
Number of adults (age 35 to 44)	38
Number of adults (age 45 to 54)	33
Number of adults (age 55 to 64)	28
Number of adults (age 65 or older)	7
Observed age 25 or older	0
Unknown Age	0
Chronically Homeless	40
Veterans	6



Data Quality Checks	
Persons Missing Age Information	0
Persons Missing Sleeping Location	0
Persons Missing Gender	14
Persons Missing Ethnicity	7
Persons Missing Race	17
Persons Missing Relation to HoH	0
Persons with Unknown Household Type	0



# **Demographic Totals**

What age range do you fall into?	
Under 5 years old	0
5-12 years old	0
13-17 years old	0
18-24 years old	11
25-34 years old	16
35-44 years old	38
45-54 years old	33
55-64 years old	28
65+ years old	7
Total	133
Are you Hispanic/Latin(a)(o)(x)?	
Hispanic/ Latin(a)(o)(x)	6
Non-Hispanic/ Non-Latin(a)(o)(x)	112
Don't Know	2
Refused	6
Total	126
What is your race?	
American Indian/ Alaska Native/	
Indigenous	2
Asian/ Asian American	0
Black/ African American/ African	32
Multiple	9
Native Hawaiian/ Other Pacific Islander	0
Other	1
Unknown	17
White	72
Total	133
What is your gender identity?	
Female	31
Male	87
Transgender	0
A gender other than singularly female or male	1
Questioning	0
Client Doesn't Know/Client Refused	8
Data Not Collected	6
Total	133

# **All Households**

# Households with at Least One Adult and One Child

Household and Person Breakdown	
Total number of households	0
Total number of persons	0
Number of children (under age 18)	0
Number of youth (age 18 to 24)	0
Number of adults (age 25 to 34)	0
Number of adults (age 35 to 44)	0
Number of adults (age 45 to 54)	0
Number of adults (age 55 to 64)	0
Number of adults (age 65 or older)	0
Observed age 25 or older	0
Gender	
Female	0
Male	0
Transgender	0
A gender other than singularly female or male (e.g., non-binary, genderfluid, agender, culturally specific gender)	0
Questioning	0
Ethnicity	
Non-Hispanic/Non-Latin(a)(o)(x)	0
Hispanic/Latin(a)(o)(x)	0
Race	
White	0
Black, African American, or African	0
Asian or Asian American	0
American Indian, Alaska Native, or Indigenous	0
Native Hawaiian or Pacific Islander	0
Multiple Races	0
Chronically Homeless	
Total number of households	0
Total number of persons	0

Race Gender

White Black or African American Asian

American Indian Native Hawaiian Multiple

Female Male Transgender

A gender other than singularly... Questioning

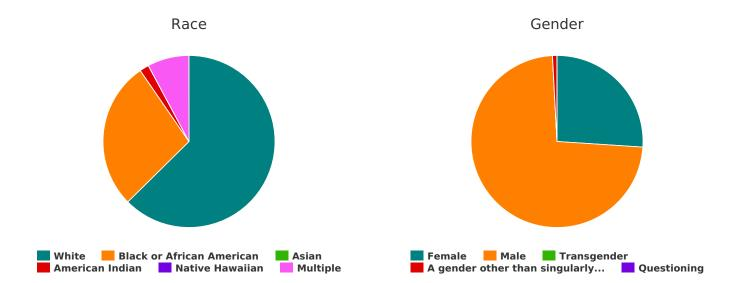
# **Households without Children**

Total number of households	133
Total number of persons	133
Number of youth (age 18 to 24)	11
Number of adults (age 25 to 34)	16
Number of adults (age 35 to 44)	38
Number of adults (age 45 to 54)	33
Number of adults (age 55 to 64)	28
Number of adults (age 65 or older)	7
Observed age 25 or older	0
Gender	
Female	31
Male	87
Transgender	0
A gender other than singularly female or male (e.g., non-binary, genderfluid, agender, culturally specific gender)	1
Questioning	0
Ethnicity	
Non-Hispanic/Non-Latin(a)(o)(x)	112
Hispanic/Latin(a)(o)(x)	6
Race	

White	72
Black, African American, or African	32
Asian or Asian American	0
American Indian, Alaska Native, or Indigenous	2
Native Hawaiian or Pacific Islander	0
Multiple Races	9

# **Chronically Homeless**

Total number of persons	40
	·



# **Households with Only Children**

Household and Person Breakdown	
Total number of households	0
Total number of children (persons under age 18)	0
Gender	
Female	0
Male	0
Transgender	0
A gender other than singularly female or male (e.g., non-binary, genderfluid, agender, culturally specific gender)	0
Questioning	0
Ethnicity	
Non-Hispanic/Non-Latin(a)(o)(x)	0
Hispanic/Latin(a)(o)(x)	0
Race	
White	0
Black, African American, or African	0
Asian or Asian American	0
American Indian, Alaska Native, or Indigenous	0
Native Hawaiian or Pacific Islander	0
Multiple Races	0
Chronically Homeless	
Total number of persons	0



Gender

Race

#### **Personal Information** Do you identify as lesbian, gay, bisexual, transgender, and/or queer (LGBTQ+)? Yes 6 111 No Don't Know 2 Refused 7 Total 126 Have you been told or do you believe you have a chronic/ ongoing health condition that affects your ability to support yourself/family or live independently? Yes 33 No 85 Don't Know 2 Refused 7 **Data Not Collected** 0 Total 127 Have you been told or do you believe you have a physical disability that affects your ability to support yourself/family or live independently? Yes 31 No 86 Don't Know 3 Refused **Data Not Collected** 0 Total 127 Have you been told or do you believe you have a developmental disability? Yes 30 No 84

5

7

0

126

Don't Know

**Data Not Collected** 

Refused

Total

# **Experience with Homelessness**

Where are you sleeping tonight?	
Abandoned building/structure	9
Bus, train station, airport	0
Other	2
Outdoor encampment	20
Park	1
Street or Sidewalk	6
Under bridge/overpass	2
Vehicle	1
Total	41
Is this the first time you've been h	nomeless?
Yes	41
No	78
Don't Know	1
Refused	7
Total	127
How old were you when you first	became homeless?
17 or younger	0
18-24 years old	1
25-34 years old	9
35-44 years old	14
45-54 years old	43
55-64 years old	3
65+ years old	4
Person Doesn't Know	4
Person refused	0
Total	78
How many months did you stay in	n shelter or on the streets over the past 3 years?
0 to 3 months	19
4 to 6 months	13
7 to 11 months	4
1 to 2 years	11
2 to 3 years	11
3 years or more	21

# How many separate times have you stayed in sheltered or on the streets in the past 3 years?

<b>,</b>	
Fewer than 4	46
4 or more times	27
Don't Know	5
Refused	7
Total	85
How many months have you beer	n homeless this time?
0 to 3 months	53
4 to 6 months	14
7 to 11 months	6
1 to 2 years	16
2 to 3 years	6
3 years or more	25
2 to 3 years	

120

Total

# **Veteran Households**

## Veteran Households with at Least One Adult and One Child

Household and Person Breakdown		
Total number of households	0	
Total number of persons	0	
Total number of Veterans	0	
Gender (veterans only)		
Female	0	
Male	0	
Transgender	0	
A gender other than singularly female or male (e.g., non-binary, genderfluid, agender, culturally specific gender)	0	
Questioning	0	
Ethnicity (veterans only)		
Non-Hispanic/Non-Latin(a)(o)(x)	0	
Hispanic/Latin(a)(o)(x)	0	
Race (veterans only)		
White	0	
Black, African American, or African	0	
Asian or Asian American	0	
American Indian, Alaska Native, or Indigenous	0	
Native Hawaiian or Pacific Islander	0	
Multiple Races	0	
Chronically Homeless		
Total number of households	0	
Total number of persons	0	
	,	

Race Gender

White Black or African American Asian Female Male Transgender

American Indian Native Hawaiian Multiple A gender other than singularly... Questioning

## **Veteran Households without Children**

#### Household and Person Breakdown

Total number of households	6
Total number of persons	6
Total Number of Veterans	6

## Gender (veterans only)

Female	1
Male	5
Transgender	0
A gender other than singularly female or male (e.g., non-binary, genderfluid, agender, culturally specific gender)	0
Questioning	0

## Ethnicity (veterans only)

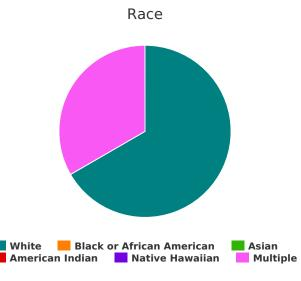
Non-Hispanic/Non-Latin(a)(o)(x)	6
Hispanic/Latin(a)(o)(x)	0

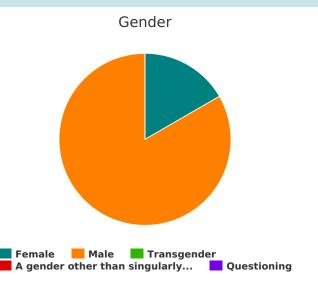
## Race (veterans only)

White	4
Black, African American, or African	0
Asian or Asian American	0
American Indian, Alaska Native, or Indigenous	0
Native Hawaiian or Pacific Islander	0
Multiple Races	2

#### **Chronically Homeless**

Total number of households	2
Total number of persons	2





## **Youth Households**

# **Unaccompanied Youth Households**

Llausah	ald and	Person	Droo	ladouan
nousen	oiu anu	Person	DIEG	KUUWII

Total number of unaccompanied youth households	11
Total number of unaccompanied youth	11
Number of unaccompanied youth (under age 18)	0
Number of unaccompanied youth (age 18 to 24)	11

## Gender (unaccompanied youth)

Female	3
Male	7
Transgender	0
A gender other than singularly female or male (e.g., non-binary, genderfluid, agender, culturally specific gender)	1
Questioning	0

## Ethnicity (unaccompanied youth)

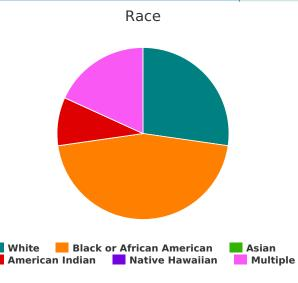
Non-Hispanic/Non-Latin(a)(o)(x)	9
Hispanic/Latin(a)(o)(x)	2

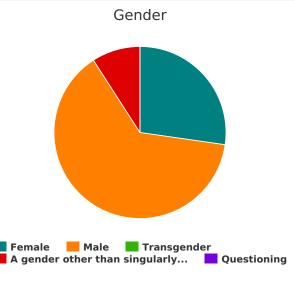
## Race (unaccompanied youth)

White	3
Black, African American, or African	5
Asian or Asian American	0
American Indian, Alaska Native, or Indigenous	1
Native Hawaiian or Pacific Islander	0
Multiple Races	2

#### **Chronically Homeless**

Total number of persons	2





# **Parenting Youth**

Total number of persons

Household and Person Breakdown	
Total number of parenting youth households	0
Total number of persons in parenting youth households	0
Total Parenting Youth (youth parents only)	0
Total Children in Parenting Youth Households	0
Number of parenting youth under age 18	0
Children in households with parenting youth under age 18	0
Number of parenting youth age 18 to 24	0
Children in households with parenting youth age 18 to 24	0
Gender (youth parents only)	
Female	0
Male	0
Transgender	0
A gender other than singularly female or male (e.g., non-binary, genderfluid, agender, culturally specific gender)	0
Questioning	0
Ethnicity (youth parents only)	
Non-Hispanic/Non-Latin(a)(o)(x)	0
Hispanic/Latin(a)(o)(x)	0
Race (youth parents only)	
White	0
Black, African American, or African	0
Asian or Asian American	0
American Indian, Alaska Native, or Indigenous	0
Native Hawaiian or Pacific Islander	0
Multiple Races	0
Chronically Homeless	
Total number of households	0

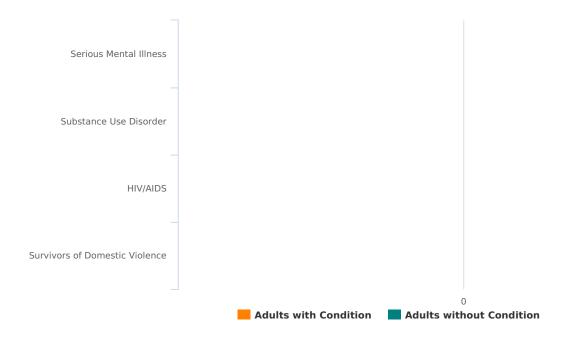
0

Race Gender



Female Male Transgender
A gender other than singularly... Questioning

Additional Homeless Populations (Adults Only)		
Adults with a Serious Mental Illness	49	
Adults with a Substance Use Disorder	22	
Adults with HIV/AIDS	0	
Adult Survivors of Domestic Violence (optional)	11	



Observation Surveys		
Number of surveys:	6	
Age Range		
Under 5 years old	C	
5-12 years old	C	
13-17 years old	C	
18-24 years old	C	
25-34 years old	3	
35-44 years old	2	
45-54 years old	C	
55-64 years old	1	
65+ years old	C	
Total	6	
What made you believe the perso	on was experiencing homelessness?	
Activity (Panhandling. Sleeping outside.	in was experiencing nomelessness:	
Sleeping in vehicle. Etc.)	2	
Appearance (Carrying personal belongings/ clothing that wouldn't protect		
from the elements)	2	
Prior interactions/known to be unhoused	2	
They are accessing services for those		
experiencing homelessness	3	
They informed me they are unhoused	2	
Total *multiple answers can be selected*	11	
Where did you encounter this ind		
Abandoned building/ structure	0	
Bus, train station, airport	0	
Outdoor encampment	0	
Park		
Service Provider (soup kitchen, day		
shelter, etc.)	5	
Street or sidewalk	1	
Under bridge/overpass	C	
Vehicle	C	
Total	6	