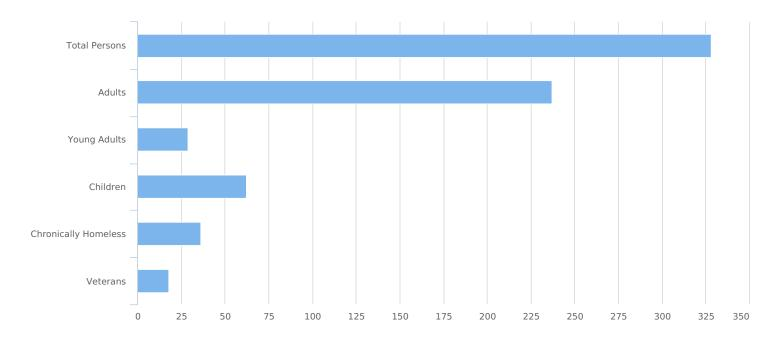
HUD Point in Time Report - Combined

Simtech Solutions, inc.

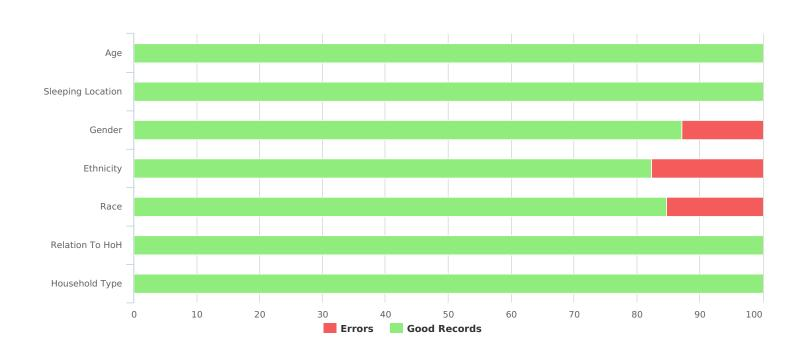
Count:	Texas Balance of State 2023 PIT Count	Geography:	Smith County
Created by:	Team,Data	Created on:	04/07/2023 12:54 PM



Total number of persons	328
Number of children (under age 18)	62
Number of youth (age 18 to 24)	29
Number of adults (age 25 to 34)	60
Number of adults (age 35 to 44)	71
Number of adults (age 45 to 54)	49
Number of adults (age 55 to 64)	49
Number of adults (age 65 or older)	8
Observed age 25 or older	0
Unknown Age	0
Chronically Homeless	36
Veterans	18



Data Quality Checks	
Persons Missing Age Information	0
Persons Missing Sleeping Location	0
Persons Missing Gender	42
Persons Missing Ethnicity	58
Persons Missing Race	50
Persons Missing Relation to HoH	0
Persons with Unknown Household Type	0



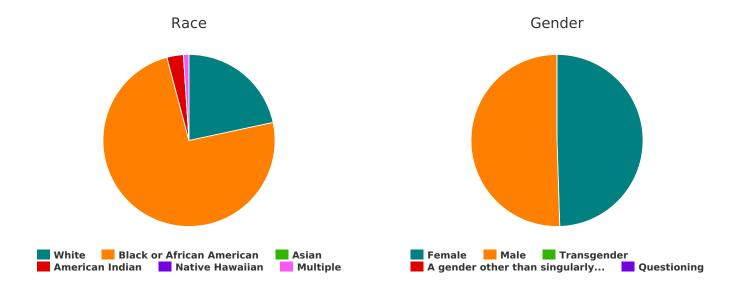
Demographic Totals

What age range do you fall into?	
Under 5 years old	21
5-12 years old	17
13-17 years old	24
18-24 years old	29
25-34 years old	60
35-44 years old	71
45-54 years old	49
55-64 years old	49
65+ years old	8
Total	328
Are you Hispanic/Latin(a)(o)(x)?	
Hispanic/ Latin(a)(o)(x)	26
Non-Hispanic/ Non-Latin(a)(o)(x)	239
Don't Know	3
Refused	2
Total	270
What is your race?	
American Indian/ Alaska Native/ Indigenous	4
Asian/ Asian American	0
Black/ African American/ African	146
Multiple	3
Native Hawaiian/ Other Pacific Islander	0
Other	1
Unknown	50
White	124
Total	328
What is your gender identity?	
Female	112
Male	174
Transgender	0
A gender other than singularly female or male	0
Questioning	0
Client Doesn't Know/Client Refused	2
Data Not Collected	40
Total	328

All Households

Households with at Least One Adult and One Child

Household and Person Breakdown	
Total number of households	30
Total number of persons	105
Number of children (under age 18)	61
Number of youth (age 18 to 24)	5
Number of adults (age 25 to 34)	14
Number of adults (age 35 to 44)	18
Number of adults (age 45 to 54)	5
Number of adults (age 55 to 64)	2
Number of adults (age 65 or older)	0
Observed age 25 or older	0
Gender	
Female	49
Male	50
Transgender	0
A gender other than singularly female or male (e.g., non-binary, genderfluid, agender, culturally specific gender)	0
Questioning	0
Ethnicity	
Non-Hispanic/Non-Latin(a)(o)(x)	81
Hispanic/Latin(a)(o)(x)	17
Race	
White	21
Black, African American, or African	72
Asian or Asian American	0
American Indian, Alaska Native, or Indigenous	3
Native Hawaiian or Pacific Islander	0
Multiple Races	1
	1
Chronically Homeless	1
	0



Households without Children

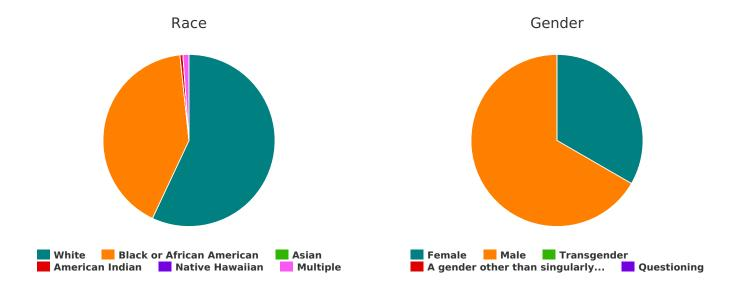
Househ	old and	l Parenn	Breakdown
LIOUSEII	טונו מווני	1 6612011	DIEAKUUWII

Total number of households	208
Total number of persons	222
Number of youth (age 18 to 24)	24
Number of adults (age 25 to 34)	46
Number of adults (age 35 to 44)	53
Number of adults (age 45 to 54)	44
Number of adults (age 55 to 64)	47
Number of adults (age 65 or older)	8
Observed age 25 or older	0
Gender	
Female	62
Male	124
Transgender	0
A gender other than singularly female or male (e.g., non-binary, genderfluid, agender, culturally specific gender)	0
Questioning	0
Ethnicity	
Non-Hispanic/Non-Latin(a)(o)(x)	158
Hispanic/Latin(a)(o)(x)	9

Race

White	102
Black, African American, or African	74
Asian or Asian American	0
American Indian, Alaska Native, or Indigenous	1
Native Hawaiian or Pacific Islander	0
Multiple Races	2

To	al number of persons	36



Households with Only Children

Household and Person Breakdown

Total number of households	1
Total number of children (persons under age 18)	1

Gender

Female	1
Male	0
Transgender	0
A gender other than singularly female or male (e.g., non-binary, genderfluid, agender, culturally specific gender)	0
Questioning	0

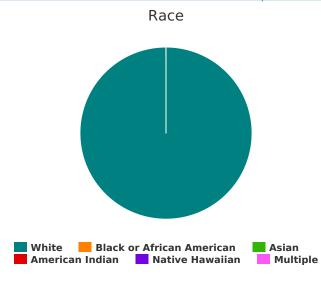
Ethnicity

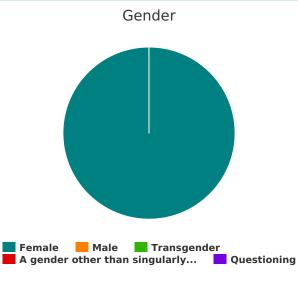
Non-Hispanic/Non-Latin(a)(o)(x)	0
Hispanic/Latin(a)(o)(x)	0

Race

White	1
Black, African American, or African	0
Asian or Asian American	0
American Indian, Alaska Native, or Indigenous	0
Native Hawaiian or Pacific Islander	0
Multiple Races	0







Personal Information Do you identify as lesbian, gay, bisexual, transgender, and/or queer (LGBTQ+)? Yes 11 236 No Don't Know 3 Refused Total 251 Have you been told or do you believe you have a chronic/ ongoing health condition that affects your ability to support yourself/family or live independently? Yes 60 No 183 Don't Know Refused 0 **Data Not Collected** Total 250 Have you been told or do you believe you have a physical disability that affects your ability to support yourself/family or live independently? Yes 55 No 186 Don't Know 0 Refused 0 **Data Not Collected** Total 248 Have you been told or do you believe you have a developmental disability? Yes 41 No 195 Don't Know 3

0

248

Refused

Total

Data Not Collected

Experience with Homelessness

Where are you sleeping tonight?	
Abandoned building/structure	1
Bus, train station, airport	
Other	1
Outdoor encampment	2
Park	
Street or Sidewalk	1
Under bridge/overpass	
Vehicle	
Total	8
Is this the first time you've been I	homeless?
Yes	9
No	12
Don't Know	
Refused	
Total	23
How old were you when you first	became homeless?
17 or younger	
18-24 years old	
25-34 years old	1
35-44 years old	2
45-54 years old	6
55-64 years old	
65+ years old	
Person Doesn't Know	
Person refused	
Total	12
How many months did you stay in	n shelter or on the streets over the past 3 years?
0 to 3 months	3
4 to 6 months	2
7 to 11 months	1
1 to 2 years	3
2 to 3 years	1
3 years or more	1
	13

How many separate times have you stayed in sheltered or on the streets in the past 3 years?

years:	
Fewer than 4	75
4 or more times	44
Don't Know	10
Refused	2
Total	131
How many months have you bee	n homeless this time?
0 to 3 months	99
4 to 6 months	34
7 to 11 months	22
1 to 2 years	31
2 to 3 years	11
3 years or more	31

228

Total

Veteran Households

Veteran Households with at Least One Adult and One Child

Household and Person Breakdown	
Total number of households	0
Total number of persons	0
Total number of Veterans	0
Gender (veterans only)	
Female	0
Male	0
Transgender	0
A gender other than singularly female or male (e.g., non-binary, genderfluid, agender, culturally specific gender)	0
Questioning	0
Ethnicity (veterans only)	
Non-Hispanic/Non-Latin(a)(o)(x)	0
Hispanic/Latin(a)(o)(x)	0
Race (veterans only)	
White	0
Black, African American, or African	0
Asian or Asian American	0
American Indian, Alaska Native, or Indigenous	0
Native Hawaiian or Pacific Islander	0
Multiple Races	0
Chronically Homeless	
Total number of households	0
Total number of persons	0

Race Gender

White Black or African American Asian Female Male Transgender

American Indian Native Hawaiian Multiple A gender other than singularly... Questioning

Veteran Households without Children

Household and Person Breakdown

Total number of households	18
Total number of persons	18
Total Number of Veterans	18

Gender (veterans only)

Female	1
Male	17
Transgender	0
A gender other than singularly female or male (e.g., non-binary, genderfluid, agender, culturally specific gender)	0
Questioning	0

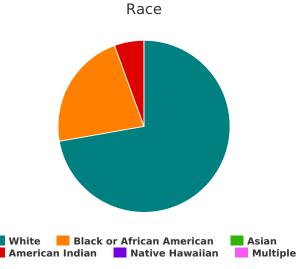
Ethnicity (veterans only)

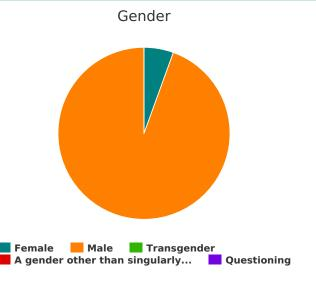
Non-Hispanic/Non-Latin(a)(o)(x)	16
Hispanic/Latin(a)(o)(x)	1

Race (veterans only)

White	13
Black, African American, or African	4
Asian or Asian American	0
American Indian, Alaska Native, or Indigenous	1
Native Hawaiian or Pacific Islander	0
Multiple Races	0

Total number of households	4
Total number of persons	4





Youth Households

Unaccompanied Youth Households

Household	and Person	Proakdown
Housenoid	and Person	Breakdown

Total number of unaccompanied youth households	22
Total number of unaccompanied youth	22
Number of unaccompanied youth (under age 18)	1
Number of unaccompanied youth (age 18 to 24)	21

Gender (unaccompanied youth)

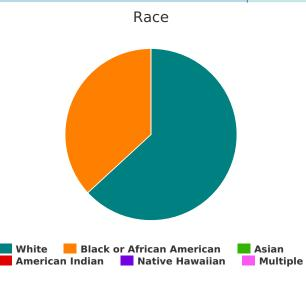
Female	9
Male	10
Transgender	0
A gender other than singularly female or male (e.g., non-binary, genderfluid, agender, culturally specific gender)	0
Questioning	0

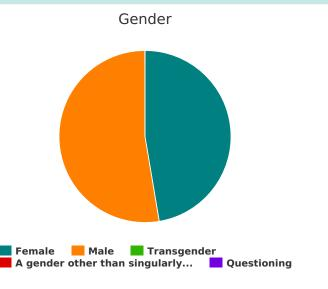
Ethnicity (unaccompanied youth)

Non-Hispanic/Non-Latin(a)(o)(x)	14
Hispanic/Latin(a)(o)(x)	2

Race (unaccompanied youth)

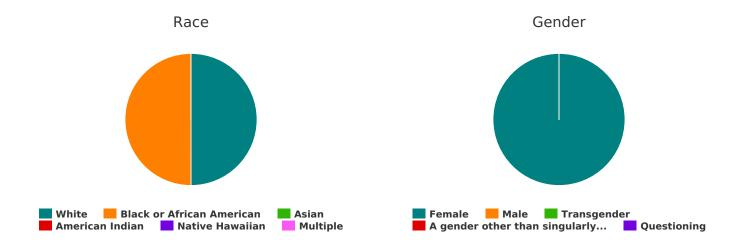
White	12
Black, African American, or African	7
Asian or Asian American	0
American Indian, Alaska Native, or Indigenous	0
Native Hawaiian or Pacific Islander	0
Multiple Races	0



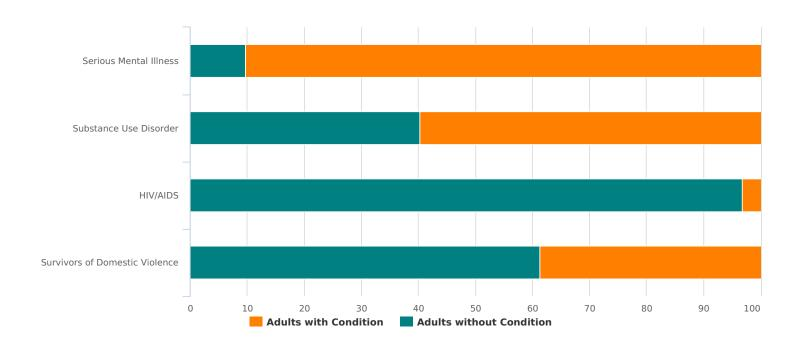


Parenting Youth

Household and Person Breakdown	
Total number of parenting youth households	2
Total number of persons in parenting youth households	4
Total Parenting Youth (youth parents only)	2
Total Children in Parenting Youth Households	2
Number of parenting youth under age 18	0
Children in households with parenting youth under age 18	0
Number of parenting youth age 18 to 24	2
Children in households with parenting youth age 18 to 24	2
Gender (youth parents only)	
Female	1
Male	0
Transgender	0
A gender other than singularly female or male (e.g., non-binary, genderfluid, agender, culturally specific gender)	0
Questioning	0
Ethnicity (youth parents only)	
Non-Hispanic/Non-Latin(a)(o)(x)	2
Hispanic/Latin(a)(o)(x)	0
Race (youth parents only)	
White	1
Black, African American, or African	1
Asian or Asian American	0
American Indian, Alaska Native, or Indigenous	0
Native Hawaiian or Pacific Islander	0
Multiple Races	0
Chronically Homeless	
Total number of households	0
Total number of persons	0
	· · · · · · · · · · · · · · · · · · ·



Additional Homeless Populations (Adults Only)		
Adults with a Serious Mental Illness	56	
Adults with a Substance Use Disorder	37	
Adults with HIV/AIDS	2	
Adult Survivors of Domestic Violence (optional)	24	



Observation Surveys		
Number of surveys:	37	
Age Range		
Under 5 years old	0	
5-12 years old	2	
13-17 years old	0	
18-24 years old	4	
25-34 years old	12	
35-44 years old	13	
45-54 years old	1	
55-64 years old	3	
65+ years old	2	
Total	37	
	on was experiencing homelessness?	
Activity (Panhandling, Sleeping outside.	on was experiencing homelessness?	
Sleeping in vehicle. Etc.)	16	
Appearance (Carrying personal belongings/ clothing that wouldn't protect		
from the elements)	21	
Drive interesting //www.to.bo.com		
Prior interactions/known to be unhoused They are accessing services for those	4	
experiencing homelessness	2	
They informed me they are unhoused	7	
Total *multiple answers can be selected*	50	
Where did you encounter this inc	dividual?	
Abandoned building/ structure	3	
Bus, train station, airport	0	
Outdoor encampment	16	
Park	0	
Service Provider (soup kitchen, day		
shelter, etc.)	2	
Street or sidewalk	14	
Under bridge/overpass	2	
Vehicle	0	
Total	37	