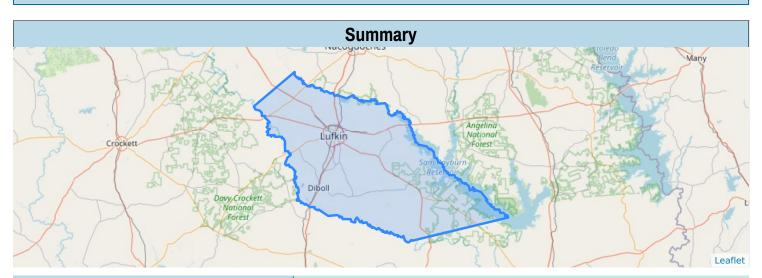
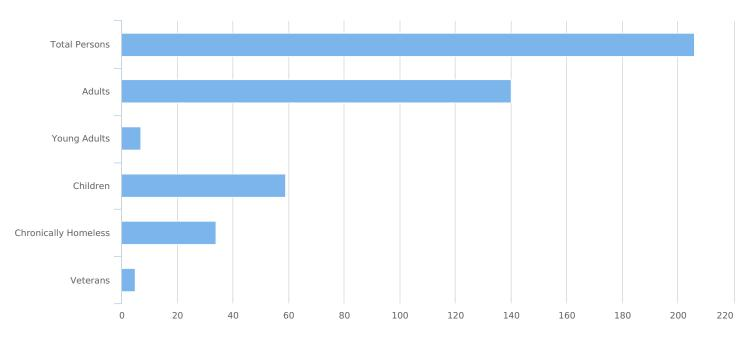
HUD Point in Time Report - Combined

Simtech Solutions, inc.

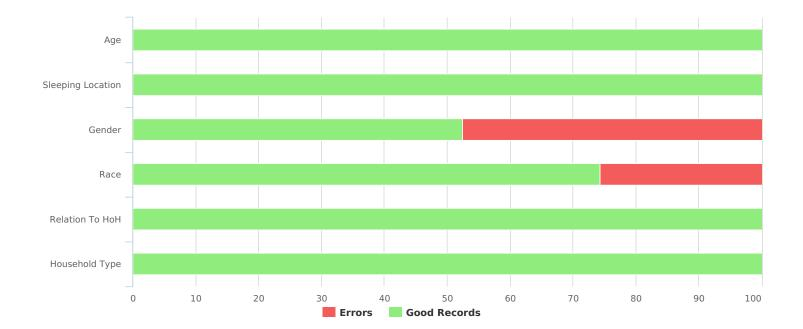
Count:	Texas Balance of State 2024 PIT Count	Geography:	Angelina County
Created by:	Paredes,Ava	Created on:	03/06/2024 3:54 PM



Total number of persons	206
Number of children (under age 18)	59
Number of youth (age 18 to 24)	7
Number of adults (age 25 to 34)	35
Number of adults (age 35 to 44)	37
Number of adults (age 45 to 54)	32
Number of adults (age 55 to 64)	23
Number of adults (age 65 or older)	13
Observed age 25 or older	0
Unknown Age	0
Chronically Homeless	34
Veterans	5



Data Quality Checks	
Persons Missing Age Information	0
Persons Missing Sleeping Location	0
Persons Missing Gender	98
Persons Missing Race	53
Persons Missing Relation to HoH	0
Persons with Unknown Household Type	0



All Households

Households with at Least One Adult and One Child

Household and Person Breakdown

Total number of households	24
Total number of persons	83
Number of children (under age 18)	59
Number of youth (age 18 to 24)	3
Number of adults (age 25 to 34)	12
Number of adults (age 35 to 44)	7
Number of adults (age 45 to 54)	2
Number of adults (age 55 to 64)	0
Number of adults (age 65 or older)	0
Observed age 25 or older	0

Gender

Woman (Girl if child)	0
Man (Boy if child)	0
Culturally Specific Identity	0
Transgender	0
Non-Binary	0
Questioning	0
Different Identity	0
More Than One Gender	0
Of those that selected More Than One Gender, how man	ny people reported gender identities that:
Includes Woman (Girl if child)	0
Includes Man (Boy if child)	0
Includes Culturally Specific Identity	0
Includes Transgender	0
Includes Non-Binary	0
Includes Questioning	0
Includes Different Identity	0

American Indian, Alaska Native, or Indigenous	0
American Indian, Alaska Native, or Indigenous & Hispanic/Latina/e/o	0
Asian or Asian American	0
Asian or Asian American & Hispanic/Latina/e/o	0
Black, African American, or African	0
Black, African American, or African & Hispanic/Latina/e/o	0

Hispanic/Latina/e/o	0	
Middle Eastern or North African	0	
Middle Eastern or North African & Hispanic/Latina/e/o	0	
Native Hawaiian or Pacific Islander	0	
Native Hawaiian or Pacific Islander & Hispanic/Latina/e/o	0	
White	0	
White & Hispanic/Latina/e/o	0	
Multi-Racial & Hispanic/Latina/e/o	0	
Multiple Races (not Hispanic/Latina/e/o)	0	
Chronically Homeless		

Total number of households	0
Total number of persons	0

Households without Children

Household and Person Breakdown

Total number of households	119
Total number of persons	123
Number of youth (age 18 to 24)	4
Number of adults (age 25 to 34)	23
Number of adults (age 35 to 44)	30
Number of adults (age 45 to 54)	30
Number of adults (age 55 to 64)	23
Number of adults (age 65 or older)	13
Observed age 25 or older	0

Gender

Woman (Girl if child)	51
Man (Boy if child)	57
Culturally Specific Identity	0
Transgender	0
Non-Binary	0
Questioning	0
Different Identity	0
More Than One Gender	0

Of those that selected More Than One Gender, how many people reported gender identities that:

,	
Includes Woman (Girl if child)	0
Includes Man (Boy if child)	0
Includes Culturally Specific Identity	0
Includes Transgender	0
Includes Non-Binary	0
Includes Questioning	0
Includes Different Identity	0

American Indian, Alaska Native, or Indigenous	2
American Indian, Alaska Native, or Indigenous & Hispanic/Latina/e/o	0
Asian or Asian American	1
Asian or Asian American & Hispanic/Latina/e/o	0
Black, African American, or African	42
Black, African American, or African & Hispanic/Latina/e/o	2
Hispanic/Latina/e/o	5
Middle Eastern or North African	0
Middle Eastern or North African & Hispanic/Latina/e/o	0

Native Hawaiian or Pacific Islander	0
Native Hawaiian or Pacific Islander & Hispanic/Latina/e/o	0
White	49
White & Hispanic/Latina/e/o	3
Multi-Racial & Hispanic/Latina/e/o	0
Multiple Races (not Hispanic/Latina/e/o)	1
Chronically Homeless	
Total number of persons	34

Households with Only Children

Household and Person Breakdown	
Total number of households	0
Total number of children (persons under age 18)	0

Gender

Woman (Girl if child)	0
Man (Boy if child)	0
Culturally Specific Identity	0
Transgender	0
Non-Binary	0
Questioning	0
Different Identity	0
More Than One Gender	0

Of those that selected More Than One Gender, how many people reported gender identities that:

Includes Woman (Girl if child)	0
Includes Man (Boy if child)	0
Includes Culturally Specific Identity	0
Includes Transgender	0
Includes Non-Binary	0
Includes Questioning	0
Includes Different Identity	0

Race

American Indian, Alaska Native, or Indigenous	0
American Indian, Alaska Native, or Indigenous & Hispanic/Latina/e/o	0
Asian or Asian American	0
Asian or Asian American & Hispanic/Latina/e/o	0
Black, African American, or African	0
Black, African American, or African & Hispanic/Latina/e/o	0
Hispanic/Latina/e/o	0
Middle Eastern or North African	0
Middle Eastern or North African & Hispanic/Latina/e/o	0
Native Hawaiian or Pacific Islander	0
Native Hawaiian or Pacific Islander & Hispanic/Latina/e/o	0
White	0
White & Hispanic/Latina/e/o	0
Multi-Racial & Hispanic/Latina/e/o	0
Multiple Races (not Hispanic/Latina/e/o)	0

Chronically Homeless

Demographic Totals		
What age range do you fall into?	What age range do you fall into?	
Under 5 years old	21	
5-12 years old	30	
13-17 years old	8	
18-24 years old	7	
25-34 years old	35	
35-44 years old	37	
45-54 years old	32	
55-64 years old	23	
65+ years old	13	
Total	206	

Personal Information

Do you identify as lesbian, gay, bisexual, transgender, and/or queer (LGBTQ+)?

Yes	6
No	90
Don't Know	3
Refused	9
Total	108

Have you been told or do you believe you have a chronic/ ongoing health condition that affects your ability to support yourself/family or live independently?

Yes	43
No	62
Client doesn't know	3
Client prefers not to answer	0
Data Not Collected	0
Total	108

Have you been told or do you believe you have a physical disability that affects your ability to support yourself/family or live independently?

Yes	37
No	71
Client doesn't know	0
Client prefers not to answer	0
Data Not Collected	0
Total	108

Have you been told or do you believe you have a developmental disability?

Yes	16
No	90
Client doesn't know	2
Client prefers not to answer	0
Data Not Collected	0
Total	108

Experience with Homelessness

Where are you sleeping tonight?

Abandoned building/structure	3
Bus, train station, airport	0
Outdoor encampment	3
Park	0
Street or Sidewalk	3
Under bridge/overpass	0
Vehicle	3
Total	12

Is this the first time you've been homeless?

Yes	60
No	47
Client doesn't know	0
Client prefers not to answer	0
Total	107

How old were you when you first became homeless?

17 or younger	0
18-24 years old	1
25-34 years old	1
35-44 years old	13
45-54 years old	24
55-61 years old	6
62+ years old	1
Person Doesn't Know	0
Person refused	1
Total	47

How many months did you stay in shelter or on the streets over the past 3 years?

0 to 3 months	11
4 to 6 months	7
7 to 11 months	6
Between 1 and 2 years	12
Between 2 and 3 years	7
3 years or more	3
Total	46

How many separate times have you stayed in sheltered or on the streets in the past 3 years?

Fewer than 4	36
4 or more times	10
Don't Know	0
Refused	1
Total	47

How many months have you been homeless this time?

0 to 3 months	35
4 to 6 months	12
7 to 11 months	14
Between 1 and 2 years	31
Between 2 and 3 years	4
3 years or more	6
Total	102

Veteran Households

Veteran Households with at Least One Adult and One Child

Household and Person Breakdown	
Total number of households	0
Total number of persons	0
Total number of Veterans	0
Gender	,
Woman (Girl if child)	0
Man (Boy if child)	0
Culturally Specific Identity	0
Transgender	0
Non-Binary	0
Questioning	0
Different Identity	0
More Than One Gender	0
Of those that selected More Than One Gender, how ma	ny people reported gender identities that:
Includes Woman (Girl if child)	0
Includes Man (Boy if child)	0
Includes Culturally Specific Identity	0
Includes Transgender	0
Includes Non-Binary	0
Includes Questioning	0
Includes Different Identity	0
Race	
American Indian, Alaska Native, or Indigenous	0
American Indian, Alaska Native, or Indigenous & Hispanic/Latina/e/o	0
Asian or Asian American	0
Asian or Asian American & Hispanic/Latina/e/o	0
Black, African American, or African	0
Black, African American, or African & Hispanic/Latina/e/o	0
Hispanic/Latina/e/o	0
Middle Eastern or North African	0
Middle Eastern or North African & Hispanic/Latina/e/o	0
Native Hawaiian or Pacific Islander	0
Native Hawaiian or Pacific Islander & Hispanic/Latina/e/o	0
White	0
White & Hispanic/Latina/e/o	0

Multi-Racial & Hispanic/Latina/e/o	0
Multiple Races (not Hispanic/Latina/e/o)	0
Chronically Homeless	
Total number of households	0
Total number of persons	0

Veteran Households without Children

Household and Person Breakdown

Total number of households	5
Total number of persons	5
Total Number of Veterans	5

Gender

Woman (Girl if child)	0
Man (Boy if child)	5
Culturally Specific Identity	0
Transgender	0
Non-Binary	0
Questioning	0
Different Identity	0
More Than One Gender	0
Of those that selected More Than One Gender, how many people reported gender identities that:	

Includes Woman (Girl if child)	0
Includes Man (Boy if child)	0
Includes Culturally Specific Identity	0
Includes Transgender	0
Includes Non-Binary	0
Includes Questioning	0
Includes Different Identity	0

0
0
0
0
3
1
0
0
0
0
0
1
0
0
0

Chronically Homeless		
Total number of households	2	
Total number of persons	2	

Youth Households

Unaccompanied Youth Households

Household and Person Breakdown	
Total number of unaccompanied youth households	4
Total number of unaccompanied youth	4
Number of unaccompanied youth (under age 18)	0
Number of unaccompanied youth (age 18 to 24)	4

Gender

Woman (Girl if child)	2
Man (Boy if child)	1
Culturally Specific Identity	0
Transgender	0
Non-Binary	0
Questioning	0
Different Identity	0
More Than One Gender	0

Of those that selected More Than One Gender, how many people reported gender identities that:

Includes Woman (Girl if child)	0
Includes Man (Boy if child)	0
Includes Culturally Specific Identity	0
Includes Transgender	0
Includes Non-Binary	0
Includes Questioning	0
Includes Different Identity	0

American Indian, Alaska Native, or Indigenous	0
American Indian, Alaska Native, or Indigenous & Hispanic/Latina/e/o	0
Asian or Asian American	0
Asian or Asian American & Hispanic/Latina/e/o	0
Black, African American, or African	0
Black, African American, or African & Hispanic/Latina/e/o	0
Hispanic/Latina/e/o	0
Middle Eastern or North African	0
Middle Eastern or North African & Hispanic/Latina/e/o	0
Native Hawaiian or Pacific Islander	0
Native Hawaiian or Pacific Islander & Hispanic/Latina/e/o	0
White	1

White & Hispanic/Latina/e/o	1	
Multi-Racial & Hispanic/Latina/e/o	0	
Multiple Races (not Hispanic/Latina/e/o)	1	
Chronically Homeless		
Total number of persons	0	

Parenting Youth

Household and Person Breakdown	
Total number of parenting youth households	3
Total number of persons in parenting youth households	6
Total Parenting Youth (youth parents only)	3
Total Children in Parenting Youth Households	3
Number of parenting youth under age 18	0
Children in households with parenting youth under age 18	0
Number of parenting youth age 18 to 24	3
Children in households with parenting youth age 18 to 24	3

Gender

Woman (Girl if child)	0
Man (Boy if child)	0
Culturally Specific Identity	0
Transgender	0
Non-Binary	0
Questioning	0
Different Identity	0
More Than One Gender	0

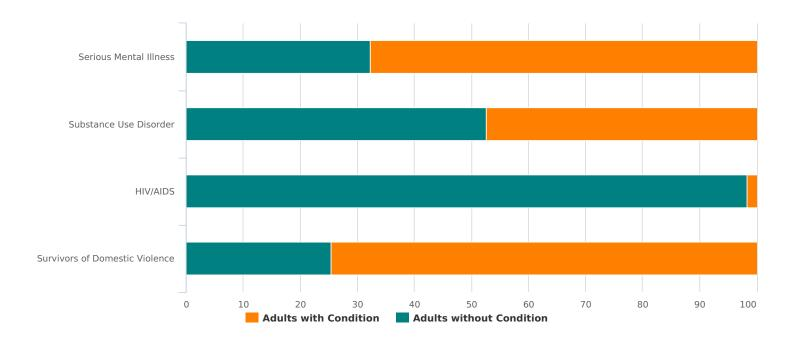
Of those that selected More Than One Gender, how many people reported gender identities that:

Includes Woman (Girl if child)	0
Includes Man (Boy if child)	0
Includes Culturally Specific Identity	0
Includes Transgender	0
Includes Non-Binary	0
Includes Questioning	0
Includes Different Identity	0

American Indian, Alaska Native, or Indigenous	0
American Indian, Alaska Native, or Indigenous & Hispanic/Latina/e/o	0
Asian or Asian American	0
Asian or Asian American & Hispanic/Latina/e/o	0
Black, African American, or African	0
Black, African American, or African & Hispanic/Latina/e/o	0
Hispanic/Latina/e/o	0
Middle Eastern or North African	0
Middle Eastern or North African & Hispanic/Latina/e/o	0

Native Hawaiian or Pacific Islander	0	
Native Hawaiian or Pacific Islander & Hispanic/Latina/e/o	0	
White	0	
White & Hispanic/Latina/e/o	0	
Multi-Racial & Hispanic/Latina/e/o	0	
Multiple Races (not Hispanic/Latina/e/o)	0	
Chronically Homeless		
Total number of households	0	
Total number of persons	0	

Additional Homeless Populations (Adults Only)	
Adults with a Serious Mental Illness	40
Adults with a Substance Use Disorder	28
Adults with HIV/AIDS	1
Adult Survivors of Domestic Violence (optional)	44



Observation Surveys

Number of surveys:

Age Range	
Under 5 years old	0
5-12 years old	0
13-17 years old	0
18-24 years old	0
25-34 years old	2
35-44 years old	0
45-54 years old	0
55-64 years old	0
65+ years old	0
Total	2

What made you believe the person was experiencing homelessness?

Activity (Panhandling. Sleeping outside. Sleeping in vehicle. Etc.)	0
Appearance (Carrying personal	Ŭ
belongings/ clothing that wouldn't protect	
from the elements)	0
Prior interactions/known to be unhoused	0
They are accessing services for those	Ŭ
experiencing homelessness	2
They informed me they are unhoused	0
Total	
multiple answers can be selected	2

Where did you encounter this individual?

Abandoned building/structure	0
Bus, train station, airport	0
Emergency Shelter	1
Outdoor encampment	0
Park	0
Service Provider (soup kitchen, day shelter, etc.)	1
Street or sidewalk	0
Transitional Housing	0
Under bridge/overpass	0
Vehicle	0
Total	2

2