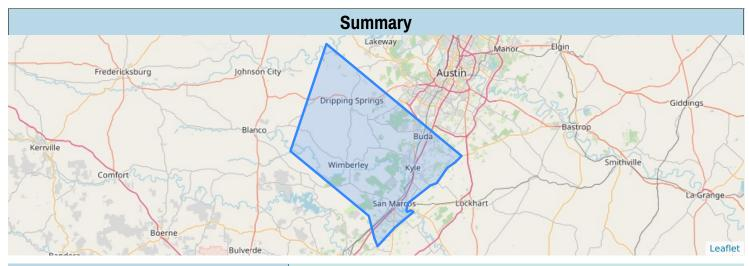
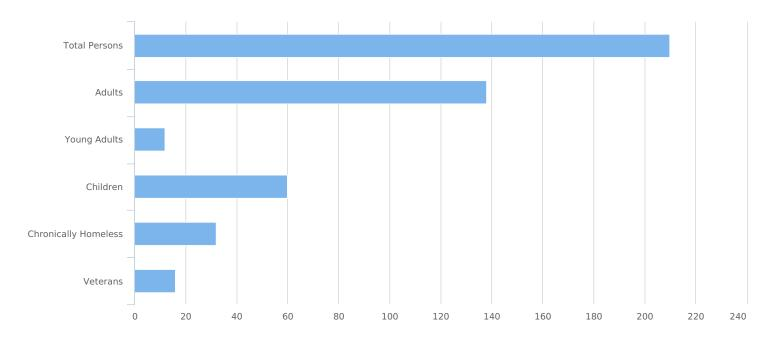
HUD Point in Time Report - Combined

Simtech Solutions, inc.

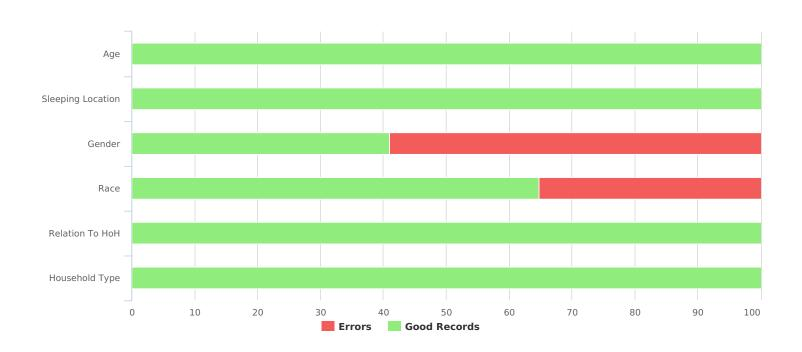
Count:	Texas Balance of State 2024 PIT Count	Geography:	Hays County
Created by:	Paredes,Ava	Created on:	03/06/2024 4:37 PM



Total number of persons	210
Number of children (under age 18)	60
Number of youth (age 18 to 24)	12
Number of adults (age 25 to 34)	31
Number of adults (age 35 to 44)	30
Number of adults (age 45 to 54)	36
Number of adults (age 55 to 64)	27
Number of adults (age 65 or older)	14
Observed age 25 or older	0
Unknown Age	0
Chronically Homeless	32
Veterans	16



Data Quality Checks	
Persons Missing Age Information	0
Persons Missing Sleeping Location	0
Persons Missing Gender	124
Persons Missing Race	74
Persons Missing Relation to HoH	0
Persons with Unknown Household Type	0



All Households

Households with at Least One Adult and One Child

Household and Person Breakdown	
Total number of households	26
Total number of persons	86
Number of children (under age 18)	59
Number of youth (age 18 to 24)	3
Number of adults (age 25 to 34)	12
Number of adults (age 35 to 44)	7
Number of adults (age 45 to 54)	3
Number of adults (age 55 to 64)	0
Number of adults (age 65 or older)	2
Observed age 25 or older	0
Gender	
Woman (Girl if child)	3
Man (Boy if child)	4
Culturally Specific Identity	0
Transgender	0
Non-Binary	0
Questioning	0
Different Identity	0
More Than One Gender	0
Of those that selected More Than One Gender, how man	ny people reported gender identities that:
Includes Woman (Girl if child)	0
Includes Man (Boy if child)	0
Includes Culturally Specific Identity	0
Includes Transgender	0
Includes Non-Binary	0
Includes Questioning	0
Includes Different Identity	0
Race	
American Indian, Alaska Native, or Indigenous	0
American Indian, Alaska Native, or Indigenous & Hispanic/Latina/e/o	0
Asian or Asian American	0
Asian or Asian American & Hispanic/Latina/e/o	0
Black, African American, or African	0
Black, African American, or African & Hispanic/Latina/e/o	0

Hispanic/Latina/e/o	6	
Middle Eastern or North African	0	
Middle Eastern or North African & Hispanic/Latina/e/o	0	
Native Hawaiian or Pacific Islander	0	
Native Hawaiian or Pacific Islander & Hispanic/Latina/e/o	0	
White	0	
White & Hispanic/Latina/e/o	0	
Multi-Racial & Hispanic/Latina/e/o	0	
Multiple Races (not Hispanic/Latina/e/o)	0	
Chronically Homeless		
Total number of households	1	
Total number of persons	2	

Total number of households	1
Total number of persons	2

Households without Children

Household and Person Breakdown	
Total number of households	111
Total number of persons	123
Number of youth (age 18 to 24)	9
Number of adults (age 25 to 34)	19
Number of adults (age 35 to 44)	23
Number of adults (age 45 to 54)	33
Number of adults (age 55 to 64)	27
Number of adults (age 65 or older)	12
Observed age 25 or older	0
Gender Woman (Girl if child)	25
	52
Man (Boy if child)	
Culturally Specific Identity	0
Transgender	0
Non-Binary	0
Questioning	0
Different Identity	0
More Than One Gender Of those that selected More Than One Gender, how man	1
Includes Woman (Girl if child)	1
Includes Man (Boy if child)	1
Includes Culturally Specific Identity	0
Includes Transgender	0
Includes Non-Binary	0
Includes Questioning	0
Includes Different Identity	0
	U
Race	
American Indian, Alaska Native, or Indigenous	0
American Indian, Alaska Native, or Indigenous & Hispanic/Latina/e/o	0
Asian or Asian American	1
Asian or Asian American & Hispanic/Latina/e/o	0
Black, African American, or African	6
Black, African American, or African & Hispanic/Latina/e/o	0
Hispanic/Latina/e/o	20
Middle Eastern or North African	0
Middle Eastern or North African & Hispanic/Latina/e/o	0

Native Hawaiian or Pacific Islander	0	
Native Hawaiian or Pacific Islander & Hispanic/Latina/e/o	0	
White	47	
White & Hispanic/Latina/e/o	1	
Multi-Racial & Hispanic/Latina/e/o	0	
Multiple Races (not Hispanic/Latina/e/o)	1	
Ohmaniaallu Hannalaaa		

Chronically Homeless

Households with Only Children

Woman (Girl if child)1Man (Boy if child)0Culturally Specific Identity0Transgender0Non-Binary0Questioning0Different Identity0More Than One Gender0Of those that selected More Than One Gender, how many people reported gender identities that:Includes Woman (Girl if child)0Includes Woman (Girl if child)0Includes Culturally Specific Identity0Includes Transgender0Includes Non-Binary0Includes Questioning0Includes Different Identity0	Household and Person Breakdown	
Canal Company (Girl if child) 1	Total number of households	1
Woman (Gri if child) 1 Man (Boy if child) 0 Culturally Specific Identity 0 Transgender 0 Non-Binary 0 Questioning 0 Different Identity 0 More Than One Gender 0 Nor that selected More Than One Gender, how man be includes Woman (Girl if child) 0 Includes Woman (Girl if child) 0 Includes Man (Boy if child) 0 Includes Non-Elinary 0 Includes Non-Elinary 0 Includes Non-Elinary 0 Includes Different Identity 0 Race American Indian, Alaska Native, or Indigenous American Indian, Alaska Native, or Indigenous & Hispanic/Latina/e/o 0 Ansian or Asian American & Hispanic/Latina/e/o 0 Asian or Asian American, Alfrican & Hispanic/Latina/e/o 0 Hispanic/Latina/e/o 0 Hispanic/Latina/e/o 0 Hispanic/Latina/e/o 0 Hispanic/Latina/e/o 0 Middle Eastern or North African & Hispanic/Latina/e/o 0	Total number of children (persons under age 18)	1
Man (Boy if child) 0 Culturally Specific Identity 0 Non-Binary 0 Questioning 0 Different Identity 0 More Than One Gender 0 Of those that selected More Than One Gender, how an includes Woman (Girl if child) 0 Includes Man (Boy if child) 0 Includes Man (Boy if child) 0 Includes Culturally Specific Identity 0 Includes Non-Binary 0 Includes Questioning 0 Includes Quitten Identity 0 Race 0 Race 0 American Indian, Alaska Native, or Indigenous 0 American Indian, Alaska Native, or Indigenous & Hispanic/Latina/e/o 0 Black, African American, or African 1 Black, African American, or African & Hispanic/Latina/e/o 0 Black, African American, or North African & Hispanic/Latina/e/o 0	Gender	
Culturally Specific Identity 0 Non-Binary 0 Questioning 0 Different Identity 0 More Than One Gender 0 Of those that selected More Than One Gender, how many people reported gender identities that: 0 Includes Waman (Gri if child) 0 Includes Man (Boy if child) 0 Includes Nan (Boy if child) 0 Includes Non-Binary 0 Includes Non-Binary 0 Includes Questioning 0 Includes Questioning 0 Includes Questioning 0 Race 0 Race 0 American Indian, Alaska Native, or Indigenous & Hispanic/Latina/e/o 0 Asian or Asian American & Hispanic/Latina/e/o 0 Asian or Asian American, Aerispan Aerispan (Arispan & Hispanic/Latina/e/o 0 Hispanic/Latina/e/o 0 Middle Eastern or North African & Hispanic/Latina/e/o 0 Middle Eastern or North African & Hispanic/Latina/e/o 0 Native Hawaiian or Pacific Islander 0 Native Hawaiian or Pa	Woman (Girl if child)	1
Transgender 0 Non-Binary 0 Questioning 0 Different Identity 0 More Than One Gender 0 Of those that selected More Than One Gender, how many people reported gender identities that: includes Woman (Girl if child) 0 Includes Man (Boy if child) 0 Includes Man (Boy if child) 0 Includes Transgender 0 Includes Non-Binary 0 Includes Non-Binary 0 Includes Different Identity 0 Race	Man (Boy if child)	0
Non-Binary 0 Questioning 0 Different Identity 0 More Than One Gender 0 Of those that selected More Than One Gender, how many people reported gender identities that: Includes Woman (Girl if child) Includes Woman (Girl if child) 0 Includes Man (Boy if child) 0 Includes Culturally Specific Identity 0 Includes Son-Binary 0 Includes Non-Binary 0 Includes Different Identity 0 Race	Culturally Specific Identity	0
Questioning 0 Different Identity 0 More Than One Gender 0 Of those that selected More Than One Gender, how many people reported gender identities that: 0 Includes Woman (Girl if child) 0 Includes Man (Boy if child) 0 Includes Culturally Specific Identity 0 Includes Non-Binary 0 Includes Non-Binary 0 Includes Questioning 0 Includes Different Identity 0 Race 4 American Indian, Alaska Native, or Indigenous 0 American Indian, Alaska Native, or Indigenous & Hispanic/Latina/e/o 0 Asian or Asian American 0 Asian or Asian American & Hispanic/Latina/e/o 0 Black, African American, or African & Hispanic/Latina/e/o 0 Hispanic/Latina/e/o 0 Middle Eastern or North African & Hispanic/Latina/e/o 0 Middle Eastern or North African & Hispanic/Latina/e/o 0 Native Hawaiian or Pacific Islander 0 Native Hawaiian or Pacific Islander & Hispanic/Latina/e/o 0	Transgender	0
Different Identity 0 More Than One Gender 0 Of those that selected More Than One Gender, how many Includes Woman (Girl if child) 0 Includes Woman (Girl if child) 0 Includes Culturally Specific Identity 0 Includes Transgender 0 Includes Non-Binary 0 Includes Questioning 0 Includes Different Identity 0 Race 0 American Indian, Alaska Native, or Indigenous 0 American Indian, Alaska Native, or Indigenous & Hispanic/Latina/e/o 0 Asian or Asian American 0 Asian or Asian American, or African 1 Black, African American, or African & Hispanic/Latina/e/o 0 Black, African American, or African & Hispanic/Latina/e/o 0 Middle Eastern or North African & Hispanic/Latina/e/o 0 Middle Eastern or North African & Hispanic/Latina/e/o 0 Native Hawaiian or Pacific Islander 0 Native Hawaiian or Pacific Islander & Hispanic/Latina/e/o 0	Non-Binary	0
More Than One Gender 0 Of those that selected More Than One Gender, how many Includes Woman (Girl if child) 0 Includes Woman (Boy if child) 0 Includes Culturally Specific Identity 0 Includes Culturally Specific Identity 0 Includes Non-Binary 0 Includes Questioning 0 Includes Different Identity 0 Race	Questioning	0
Of those that selected More Than One Gender, how many people reported gender identities that: Includes Woman (Girl if child) 0 Includes Man (Boy if child) 0 Includes Culturally Specific Identity 0 Includes Transgender 0 Includes Questioning 0 Includes Questioning 0 Includes Different Identity 0 Race	Different Identity	0
Includes Woman (Girl if child) 0 Includes Man (Boy if child) 0 Includes Culturally Specific Identity 0 Includes Transgender 0 Includes Non-Binary 0 Includes Questioning 0 Includes Different Identity 0 Race Variety of Includes Different Identity American Indian, Alaska Native, or Indigenous 0 American Indian, Alaska Native, or Indigenous & Hispanic/Latina/e/o 0 Asian or Asian American 0 Asian or Asian American & Hispanic/Latina/e/o 0 Black, African American, or African 1 Black, African American, or African & Hispanic/Latina/e/o 0 Middle Eastern or North African & Hispanic/Latina/e/o 0 Middle Eastern or North African & Hispanic/Latina/e/o 0 Native Hawaiian or Pacific Islander & Hispanic/Latina/e/o 0 Native Hawaiian or Pacific Islander & Hispanic/Latina/e/o 0 White 0	More Than One Gender	0
Includes Man (Boy if child)	Of those that selected More Than One Gender, how man	ny people reported gender identities that:
Includes Culturally Specific Identity 0 Includes Transgender 0 Includes Non-Binary 0 Includes Questioning 0 Includes Different Identity 0 Race American Indian, Alaska Native, or Indigenous 0 American Indian, Alaska Native, or Indigenous & Hispanic/Latina/e/o 0 Asian or Asian American 0 Asian or Asian American & Hispanic/Latina/e/o 0 Black, African American, or African 1 Black, African American, or African & Hispanic/Latina/e/o 0 Middle Eastern or North African 0 Middle Eastern or North African & Hispanic/Latina/e/o 0 Native Hawaiian or Pacific Islander 0 Native Hawaiian or Pacific Islander & Hispanic/Latina/e/o 0 White 0	Includes Woman (Girl if child)	0
Includes Non-Binary 0 Includes Questioning 0 Includes Different Identity 0 Race American Indian, Alaska Native, or Indigenous 0 American Indian, Alaska Native, or Indigenous 4 Hispanic/Latina/e/o Asian or Asian American & Hispanic/Latina/e/o 0 Black, African American, or African & Hispanic/Latina/e/o 0 Hispanic/Latina/e/o 0 O Middle Eastern or North African & Hispanic/Latina/e/o 0 Native Hawaiian or Pacific Islander & Hispanic/Latina/e/o 0	Includes Man (Boy if child)	0
Includes Non-Binary Includes Questioning Includes Different Identity Includes Different Identity Includes Different Identity Race American Indian, Alaska Native, or Indigenous American Indian, Alaska Native, or Indigenous & Indiano/Latina/e/o Asian or Asian American Asian or Asian American & Hispanic/Latina/e/o Black, African American, or African Black, African American, or African & Hispanic/Latina/e/o Hispanic/Latina/e/o Middle Eastern or North African Middle Eastern or North African & Hispanic/Latina/e/o Native Hawaiian or Pacific Islander Native Hawaiian or Pacific Islander & Hispanic/Latina/e/o	Includes Culturally Specific Identity	0
Includes Questioning 0 Includes Different Identity 0 Race American Indian, Alaska Native, or Indigenous 0 American Indian, Alaska Native, or Indigenous 8 Hispanic/Latina/e/o 0 Asian or Asian American 8 Hispanic/Latina/e/o 0 Black, African American, or African 1 Black, African American, or African 1 Black, African American, or African 8 Hispanic/Latina/e/o 0 Hispanic/Latina/e/o 0 Middle Eastern or North African 8 Hispanic/Latina/e/o 0 Native Hawaiian or Pacific Islander 8 Hispanic/Latina/e/o 0	Includes Transgender	0
Includes Different Identity Race American Indian, Alaska Native, or Indigenous American Indian, Alaska Native, or Indigenous & 0 American Indian, Alaska Native, or Indigenous & 0 Hispanic/Latina/e/o Asian or Asian American Asian or Asian American & Hispanic/Latina/e/o Black, African American, or African Black, African American, or African & Hispanic/Latina/e/o Hispanic/Latina/e/o Middle Eastern or North African Middle Eastern or North African & Hispanic/Latina/e/o Native Hawaiian or Pacific Islander Native Hawaiian or Pacific Islander & Hispanic/Latina/e/o White O White	Includes Non-Binary	0
American Indian, Alaska Native, or Indigenous American Indian, Alaska Native, or Indigenous & Hispanic/Latina/e/o Asian or Asian American Asian or Asian American & Hispanic/Latina/e/o Black, African American, or African Black, African American, or African & Hispanic/Latina/e/o Hispanic/Latina/e/o Middle Eastern or North African Middle Eastern or North African & Hispanic/Latina/e/o Native Hawaiian or Pacific Islander Native Hawaiian or Pacific Islander & Hispanic/Latina/e/o White O White	Includes Questioning	0
American Indian, Alaska Native, or Indigenous American Indian, Alaska Native, or Indigenous & Hispanic/Latina/e/o Asian or Asian American Asian or Asian American & Hispanic/Latina/e/o Black, African American, or African Black, African American, or African & Hispanic/Latina/e/o Hispanic/Latina/e/o O Middle Eastern or North African Middle Eastern or North African & Hispanic/Latina/e/o Native Hawaiian or Pacific Islander Native Hawaiian or Pacific Islander & Hispanic/Latina/e/o White O White	Includes Different Identity	0
American Indian, Alaska Native, or Indigenous & Hispanic/Latina/e/o Asian or Asian American Asian or Asian American & Hispanic/Latina/e/o Black, African American, or African Black, African American, or African & Hispanic/Latina/e/o Hispanic/Latina/e/o O Hispanic/Latina/e/o Middle Eastern or North African Middle Eastern or North African & Hispanic/Latina/e/o Native Hawaiian or Pacific Islander Native Hawaiian or Pacific Islander & Hispanic/Latina/e/o White O Middle Eastern or North African & Hispanic/Latina/e/o Native Hawaiian or Pacific Islander & Hispanic/Latina/e/o O White	Race	
Hispanic/Latina/e/o Asian or Asian American & Hispanic/Latina/e/o Black, African American, or African Black, African American, or African & Hispanic/Latina/e/o Hispanic/Latina/e/o Middle Eastern or North African & Hispanic/Latina/e/o Middle Eastern or North African & Hispanic/Latina/e/o Native Hawaiian or Pacific Islander & Hispanic/Latina/e/o White Hispanic/Latina/e/o Native Hawaiian or Pacific Islander & Hispanic/Latina/e/o Native Hawaiian or Pacific Islander & Hispanic/Latina/e/o O White	American Indian, Alaska Native, or Indigenous	0
Asian or Asian American & Hispanic/Latina/e/o Black, African American, or African Black, African American, or African & Hispanic/Latina/e/o Hispanic/Latina/e/o Middle Eastern or North African Middle Eastern or North African & Hispanic/Latina/e/o Native Hawaiian or Pacific Islander Native Hawaiian or Pacific Islander & Hispanic/Latina/e/o White 0 White	_	0
Black, African American, or African Black, African American, or African & Hispanic/Latina/e/o Hispanic/Latina/e/o Middle Eastern or North African Middle Eastern or North African & Hispanic/Latina/e/o Native Hawaiian or Pacific Islander Native Hawaiian or Pacific Islander & Hispanic/Latina/e/o White 0	Asian or Asian American	0
Black, African American, or African & Hispanic/Latina/e/o Hispanic/Latina/e/o Middle Eastern or North African Middle Eastern or North African & Hispanic/Latina/e/o Middle Eastern or Pacific Islander Native Hawaiian or Pacific Islander & Hispanic/Latina/e/o Native Hawaiian or Pacific Islander & Hispanic/Latina/e/o White 0	Asian or Asian American & Hispanic/Latina/e/o	0
Hispanic/Latina/e/o Middle Eastern or North African Middle Eastern or North African & Hispanic/Latina/e/o Native Hawaiian or Pacific Islander Native Hawaiian or Pacific Islander & Hispanic/Latina/e/o White 0 0 0 0 0 0 0 0 0 0 0 0 0	Black, African American, or African	1
Middle Eastern or North African & Hispanic/Latina/e/o Middle Eastern or North African & Hispanic/Latina/e/o Native Hawaiian or Pacific Islander Native Hawaiian or Pacific Islander & Hispanic/Latina/e/o White 0	Black, African American, or African & Hispanic/Latina/e/o	0
Middle Eastern or North African & Hispanic/Latina/e/o Native Hawaiian or Pacific Islander Native Hawaiian or Pacific Islander & Hispanic/Latina/e/o White 0 0 0 0 0 0 0 0 0 0 0 0 0	Hispanic/Latina/e/o	0
Native Hawaiian or Pacific Islander 0 Native Hawaiian or Pacific Islander & Hispanic/Latina/e/o 0 White 0	Middle Eastern or North African	0
Native Hawaiian or Pacific Islander & Hispanic/Latina/e/o White 0	Middle Eastern or North African & Hispanic/Latina/e/o	0
White 0	Native Hawaiian or Pacific Islander	0
	Native Hawaiian or Pacific Islander & Hispanic/Latina/e/o	0
White & Hispanic/Latina/e/o 0	White	0
	White & Hispanic/Latina/e/o	0
Multi-Racial & Hispanic/Latina/e/o 0	Multi-Racial & Hispanic/Latina/e/o	0
Multiple Races (not Hispanic/Latina/e/o) 0	Multiple Races (not Hispanic/Latina/e/o)	0

Demographic Totals What age range do you fall into? Under 5 years old 27 5-12 years old 22 13-17 years old 11 18-24 years old 12 25-34 years old 31 35-44 years old 30 45-54 years old 36 55-64 years old 27 65+ years old 14 Total 210 **Personal Information** Do you identify as lesbian, gay, bisexual, transgender, and/or queer (LGBTQ+)? Yes 6 No 74 Don't Know 4 Refused 0 Total 84 Have you been told or do you believe you have a chronic/ ongoing health condition that affects your ability to support yourself/family or live independently? 34 Yes 42 No Client doesn't know 3 Client prefers not to answer **Data Not Collected** 0 Total 83 Have you been told or do you believe you have a physical disability that affects your ability to support yourself/family or live independently? Yes 30 47 No Client doesn't know 3

1

0

81

Client prefers not to answer

Data Not Collected

Total

Have you been told or do you believe you have a developmental disability?

Yes	14
No	63
Client doesn't know	3
Client prefers not to answer	2
Data Not Collected	0
Total	82

Experience with Homelessness		
Where are you sleeping tonight?		
Abandoned building/structure	4	
Bus, train station, airport	1	
Outdoor encampment	20	
Park	4	
Street or Sidewalk	16	
Under bridge/overpass	2	
Vehicle	16	
Total	63	
Is this the first time you've been	homeless?	
Yes	41	
No	39	
Client doesn't know	1	
Client prefers not to answer	0	
Total	81	
How old were you when you first	became homeless?	
17 or younger	2	
18-24 years old	0	
25-34 years old	5	
35-44 years old	7	
45-54 years old	17	
55-61 years old	4	
62+ years old	1	
Person Doesn't Know	1	
Person refused	2	
Total	39	

How many months did you stay in shelter or on the streets over the past 3 years?	
0 to 3 months	10
4 to 6 months	3
7 to 11 months	3
Between 1 and 2 years	4
Between 2 and 3 years	5
3 years or more	15
Total	40
	ou stayed in sheltered or on the streets in the past 3
years?	
Fewer than 4	14
4 or more times	20
Don't Know	6
Refused	0
Total	40
How many months have you bee	n homeless this time?
0 to 3 months	22
4 to 6 months	6
7 to 11 months	9
Between 1 and 2 years	10
Between 2 and 3 years	5
3 years or more	28
Total	80

Veteran Households

Veteran Households with at Least One Adult and One Child

Household and Person Breakdown		
Total number of households	0	
Total number of persons	0	
Total number of Veterans	0	
Gender		
Woman (Girl if child)	0	
Man (Boy if child)	0	
Culturally Specific Identity	0	
Transgender	0	
Non-Binary	0	
Questioning	0	
Different Identity	0	
More Than One Gender	0	
Of those that selected More Than One Gender, how mar	ny people reported gender identities that:	
Includes Woman (Girl if child)	0	
Includes Man (Boy if child)	0	
Includes Culturally Specific Identity	0	
Includes Transgender	0	
Includes Non-Binary	0	
Includes Questioning	0	
Includes Different Identity	0	
Race		
American Indian, Alaska Native, or Indigenous	0	
American Indian, Alaska Native, or Indigenous & Hispanic/Latina/e/o	0	
Asian or Asian American	0	
Asian or Asian American & Hispanic/Latina/e/o	0	
Black, African American, or African	0	
Black, African American, or African & Hispanic/Latina/e/o	0	
Hispanic/Latina/e/o	0	
Middle Eastern or North African	0	
Middle Eastern or North African & Hispanic/Latina/e/o	0	
Native Hawaiian or Pacific Islander	0	
Native Hawaiian or Pacific Islander & Hispanic/Latina/e/o	0	
Mhito		
White	0	

Multi-Racial & Hispanic/Latina/e/o	0	
Multiple Races (not Hispanic/Latina/e/o)	0	
Chronically Homeless		
Total number of households	0	
Total number of persons	0	

Veteran Households without Children

Household and Person Breakdown	
Total number of households	14
Total number of persons	17
Total Number of Veterans	16
Gender	
Woman (Girl if child)	2
Man (Boy if child)	13
Culturally Specific Identity	0
Transgender	0
Non-Binary	0
Questioning	0
Different Identity	0
More Than One Gender	1
Of those that selected More Than One Gender, how man	ny people reported gender identities that:
Includes Woman (Girl if child)	1
Includes Man (Boy if child)	1
Includes Culturally Specific Identity	0
Includes Transgender	0
Includes Non-Binary	0
Includes Questioning	0
Includes Different Identity	0
Race	
American Indian, Alaska Native, or Indigenous	0
American Indian, Alaska Native, or Indigenous & Hispanic/Latina/e/o	0
Asian or Asian American	1
Asian or Asian American & Hispanic/Latina/e/o	0
Black, African American, or African	1
Black, African American, or African & Hispanic/Latina/e/o	0
Hispanic/Latina/e/o	6
Middle Eastern or North African	0
Middle Eastern or North African & Hispanic/Latina/e/o	0
Native Hawaiian or Pacific Islander	0
Native Hawaiian or Pacific Islander & Hispanic/Latina/e/o	0
White	7
White & Hispanic/Latina/e/o	1
Multi-Racial & Hispanic/Latina/e/o	0
Multiple Races (not Hispanic/Latina/e/o)	0

Chronically Homeless

Total number of households	6
Total number of persons	6

Youth Households

Unaccompanied Youth Households

Household and Person Breakdown	
Total number of unaccompanied youth households	7
Total number of unaccompanied youth	7
Number of unaccompanied youth (under age 18)	1
Number of unaccompanied youth (age 18 to 24)	6
Gender	
Woman (Girl if child)	2
Man (Boy if child)	2
Culturally Specific Identity	0
Transgender	0
Non-Binary	0
Questioning	0
Different Identity	0
More Than One Gender	0
Of those that selected More Than One Gender, how ma	ny people reported gender identities that:
Includes Woman (Girl if child)	0
Includes Man (Boy if child)	0
Includes Culturally Specific Identity	0
Includes Transgender	0
Includes Non-Binary	0
Includes Questioning	0
Includes Different Identity	0
Race	
American Indian, Alaska Native, or Indigenous	0
American Indian, Alaska Native, or Indigenous & Hispanic/Latina/e/o	0
Asian or Asian American	0
Asian or Asian American & Hispanic/Latina/e/o	0
Black, African American, or African	1
Black, African American, or African & Hispanic/Latina/e/o	0
Hispanic/Latina/e/o	2
Middle Eastern or North African	0
Middle Eastern or North African & Hispanic/Latina/e/o	0
Native Hawaiian or Pacific Islander	0
Native Hawaiian or Pacific Islander & Hispanic/Latina/e/o	0
White	0

White & Hispanic/Latina/e/o	0	
Multi-Racial & Hispanic/Latina/e/o	0	
Multiple Races (not Hispanic/Latina/e/o)	1	
Chronically Homeless		
Total number of persons	1	

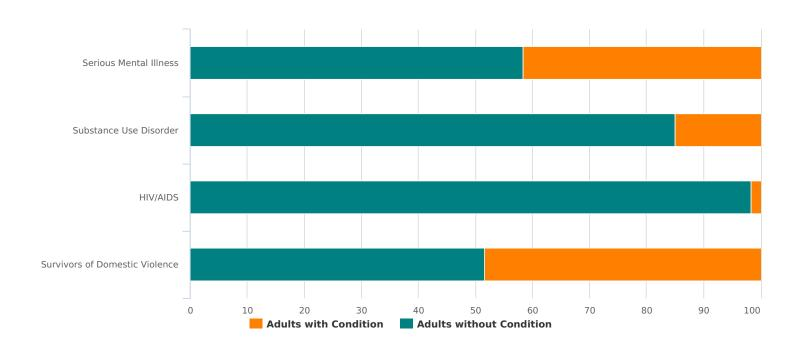
Parenting Youth

Household and Person Breakdown	
Total number of parenting youth households	3
Total number of persons in parenting youth households	6
Total Parenting Youth (youth parents only)	3
Total Children in Parenting Youth Households	3
Number of parenting youth under age 18	0
Children in households with parenting youth	0
under age 18	
Number of parenting youth age 18 to 24	3
Children in households with parenting youth age 18 to 24	3
Gender	
Woman (Girl if child)	0
Man (Boy if child)	0
Culturally Specific Identity	0
Transgender	0
Non-Binary	0
Questioning	0
Different Identity	0
More Than One Gender	0
Of those that selected More Than One Gender, how man	ny people reported gender identities that:
Includes Woman (Girl if child)	0
Includes Man (Boy if child)	0
Includes Culturally Specific Identity	0
Includes Transgender	0
Includes Non-Binary	0
Includes Questioning	0
Includes Different Identity	0
Race	
American Indian, Alaska Native, or Indigenous	0
American Indian, Alaska Native, or Indigenous & Hispanic/Latina/e/o	0
Asian or Asian American	0
Asian or Asian American & Hispanic/Latina/e/o	0
Black, African American, or African	0
Black, African American, or African & Hispanic/Latina/e/o	0
Hispanic/Latina/e/o	0
Middle Eastern or North African	0
Middle Eastern or North African & Hispanic/Latina/e/o	0

Native Hawaiian or Pacific Islander	0
Native Hawaiian or Pacific Islander & Hispanic/Latina/e/o	0
White	0
White & Hispanic/Latina/e/o	0
Multi-Racial & Hispanic/Latina/e/o	0
Multiple Races (not Hispanic/Latina/e/o)	0
Chronically Homeless	

Total number of households	0
Total number of persons	0

Additional Homeless Populations (Adults Only)	
Adults with a Serious Mental Illness	25
Adults with a Substance Use Disorder	9
Adults with HIV/AIDS	1
Adult Survivors of Domestic Violence (optional)	29



	Observation Surveys
Number of surveys:	36
Age Range	
Under 5 years old	0
5-12 years old	1
13-17 years old	0
18-24 years old	3
25-34 years old	7
35-44 years old	6
45-54 years old	11
55-64 years old	6
65+ years old	2
Total	36
What made you believe the person	on was experiencing homelessness?
Activity (Panhandling. Sleeping outside. Sleeping in vehicle. Etc.) Appearance (Carrying personal belongings/ clothing that wouldn't protect from the elements)	19 17
nom the elements)	1,
Prior interactions/known to be unhoused	2
They are accessing services for those experiencing homelessness	8
They informed me they are unhoused	4
Total	50
multiple answers can be selected	50
Where did you encounter this inc	
Abandoned building/structure	1
Bus, train station, airport	0
Emergency Shelter	0
Outdoor encampment	2
Park Service Provider (soup kitchen, day shelter, etc.)	5
Street or sidewalk	13
Transitional Housing	7
Under bridge/overpass	0
Vehicle	6
Total	36